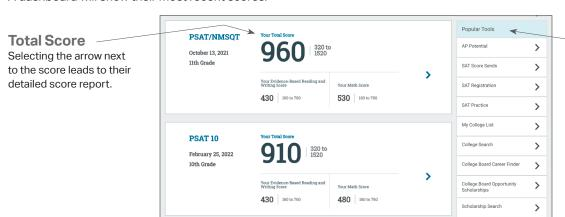
TUTORIAL

Understanding 2021-22 **PSAT/NMSQT** Results

Access the student score report and discover next steps.

Viewing the Score Report

Students should log in to their College Board account or create a new one at **studentscores.collegeboard.org**. A dashboard will show their most recent scores.



Next Steps

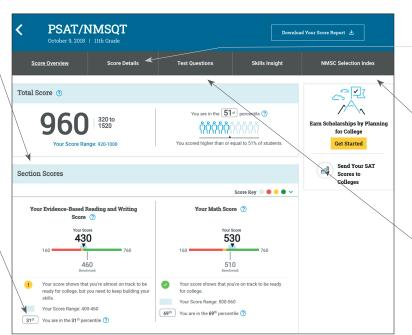
The dashboard includes links to Popular Tools like Student Search, AP Potential™, and SAT® Registration.

Section Scores

This student's Evidence-Based Reading and Writing score is 430, and their Math score is 530. In Evidence-Based Reading and Writing, the student's score is approaching the benchmark, but they are not quite on track for college readiness. In Math, however, they are exceeding the benchmark and are on track.

Percentiles

This student scored as well as or better in Evidence-Based Reading and Writing than 31% of a nationally representative group of juniors. In Math, they scored as well as or better than 69% of a nationally representative group of juniors.



Score Details

Selecting Score Details takes the student to more information about test scores and subscores.

NMSC Selection Index

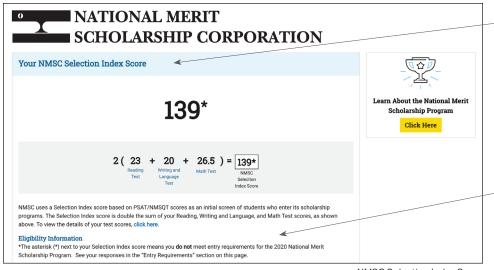
Selecting NMSC Selection Index takes the student to more information about their participation in the National Merit® Scholarship Program.

Test Questions

For PSAT/NMSQT® Primary and Alternate administrations, students can see the question content and answer explanation with their scores.

Score Overview

Dashboard



NMSC Selection Index Score

NMSC Selection Index Score

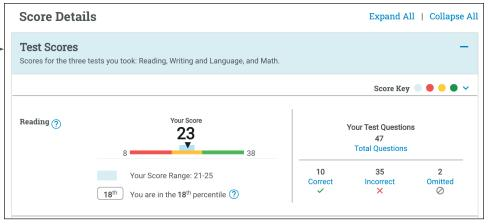
This student has an NMSC Selection Index score of 139, which is double the sum of their Reading Test (23), Writing and Language Test (20), and Math Test (26.5) scores. This Selection Index score is used by National Merit Scholarship Corporation to designate students to be recognized in its National Merit Scholarship Program. For more information, visit www.nationalmerit.org.

Eligibility Information

Each student will receive a personalized message indicating whether the Selection Index will be considered in the National Merit Scholarship Program. For more information, visit www.nationalmerit.org.

Test Scores

Test scores range from 8 to 38. This student scored a 23 and is in the yellow on the Reading Test, indicating they are below the average student performance of those who met the benchmark by one year or less.



Test Scores

Next Steps for Students and Parents:

View a video walkthrough of the score report: youtube.com/watch?v=ie6WBDzjtGA

Learn more about understanding and using scores: psat.org/scores

Connect to scholarships: collegereadiness.collegeboard.org/psat-nmsqt-psat-10/scholarships-and-recognition

Connect to colleges with Student Search Service®: studentsearch.collegeboard.org

Practice for the SAT: satpractice.org

Next Steps for Educators:

Learn about sharing scores with your students: collegereadiness.collegeboard.org/psat-nmsqt-psat-10/k12-educators/ sharing-results

© 2021 College Board. College Board, AP, SAT, and the acorn logo are registered trademarks of College Board. AP Potential and PSAT are trademarks owned by College Board. PSAT/NMSQT is a registered trademark of College Board and National Merit Scholarship Corporation. NMSC, National Merit, and the corporate "Lamp of Learning" logo are federally registered service marks of National Merit Scholarship Corporation. All other marks are the property of their respective owners. Visit College Board on the web: collegeboard.org. You can also visit National Merit Scholarship Corporation at www.nationalmerit.org.

