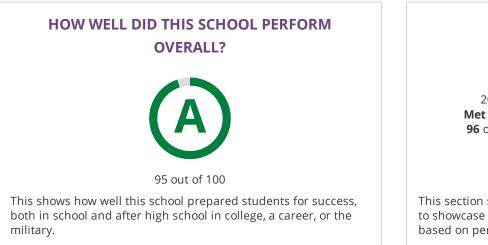
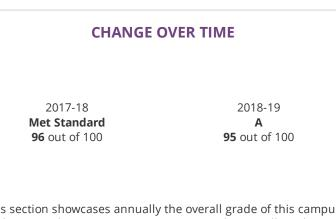

CHANGE OVER TIME





This section showcases annually the overall grade of this campus to showcase their improvement over time. The overall grade is based on performance in the three domains listed below.

OVERALL PERFORMANCE DETAILS



WHERE DID THIS SCHOOL PERFORM EXCEPTIONALLY WELL?

- × ACADEMIC ACHIEVEMENT IN SCIENCE
- × TOP 25%: COMPARATIVE ACADEMIC GROWTH
- × ACADEMIC ACHIEVEMENT IN MATHEMATICS
- ✓ POST-SECONDARY READINESS

- × ACADEMIC ACHIEVEMENT IN ENGLISH LANGUAGE ARTS/READING
- ★ TOP 25%: COMPARATIVE CLOSING THE GAPS

HOW ARE SCORES CALCULATED?

STUDENT ACHIEVEMENT

The Student Achievement score is based on STAAR performance only, for this school.

SCHOOL PROGRESS

	The higher score of Academic Growth or Relative Performance is used.		
Component		Score	% of
			grade
Academic Growth		91	100%
Relative Performance		82	
Total		91	100%

CLOSING THE GAPS

Component	Score	% of grade
Grade Level Performance	100	30.0%
Academic Growth/Graduation Rate	100	50.0%
English Language Proficiency	100	10.0%
Student Achievement	91	10.0%
Total	98	100%